

Edith C. Baker School

K-8 Family Survey Spring 2019



Report created by Panorama Education



Summary

Topic Description	Results	Comparison	
Communications	62% 0 since last survey	59% 59%	K - 8 Brookline Public Schools
District Climate	64% ▼1 since last survey	60% 60%	K - 8 Brookline Public Schools
Family Engagement	41% 0 since last survey	46% 46%	K - 8 Brookline Public Schools
School Climate	75% •1 since last survey	73% 73%	K - 8 Brookline Public Schools
School Fit	67% ▼2 since last survey	66% 66%	K - 8 Brookline Public Schools
School Safety	61% ▼3 since last survey	59% 59%	K - 8 Brookline Public Schools

237 responses

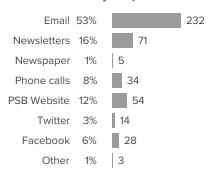


Communications

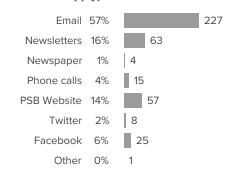
Your average	Change			
62% 237 responses	Since last survey	K - 8 Grouping average: District average:	59% 59%	K - 8 Brookline Public Schools

How did people respond?

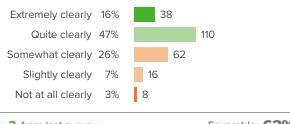
Q.1: What is the best way for the school/district to stay in communication with you? (check all that apply)



Q.2: Of the following, which source do you use the most to get information about the school/district? (check all that apply)



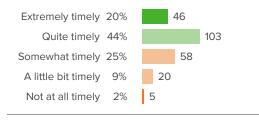
Q.3: How clearly do this school's leaders identify their goals for the school?



2 from last survey

Favorable: **63%**

Q.4: How timely is the feedback that teachers at this school provide to students about their learning?

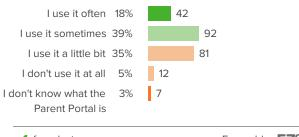


7 from last survey

Favorable: 64%

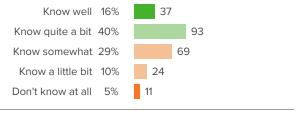


Q.5: To what extent do you use the Parent Portal to access information about your child's academic progress?



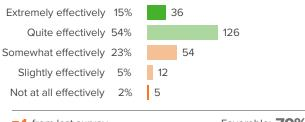
▲1 from last survey Favorable: **57%**

Q.6: To what extent do you know how your child is doing in school before you receive his or her report card or progress report?



▲ 3 from last survey Favorable: **56%**

Q.7: How effectively do this school's leaders communicate important information to families?



▼ 1 from last survey

Favorable: 70%



District Climate

Your average
Change

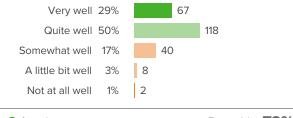
1
since last survey

K - 8 Grouping average: **60%** K - 8

District average: **60%** Brookline Public Schools

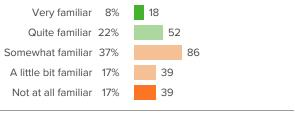
How did people respond?

Q.1: How well do district leaders communicate important information to parents/guardians?



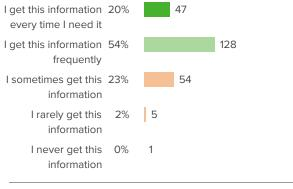
▲ 2 from last survey Favorable: **79%**

Q.2: How familiar are you with the Public School of Brookline's four district-wide goals?



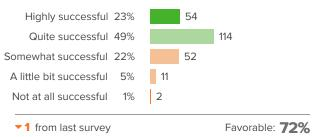
▼2 from last survey Favorable: 30%

Q.3: How consistently are you able to get information about district events or news when you need it?



▼3 from last survey Favorable: **74%**

Q.4: How successful are district leaders in supporting schools to provide high quality education to students?





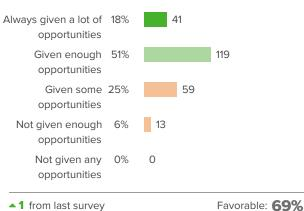
Family Engagement

Your average Change since last survey 237 responses

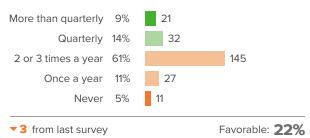
K - 8 Grouping average: District average: 46% Brookline Public Schools

How did people respond?

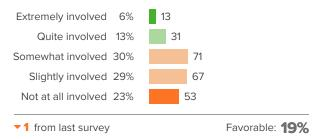
Q.1: To what extent are parents/guardians given opportunities to be meaningfully involved at this school?



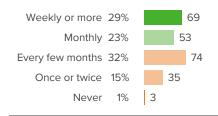
Q.2: How often do you meet in person with teachers at your child's school?



Q.3: How involved have you been with parent groups at this school?



Q.4: In the past year, how often have you visited your child's school?



2 from last survey Favorable: 52%



School Climate

75% Change

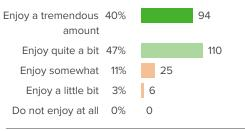
75% 1
since last survey

K - 8 Grouping average: **73%** K - 8

District average: **73%** Brookline Public Schools

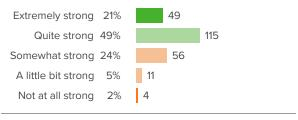
How did people respond?

Q.1: To what extent do you think that students enjoy going to this school?



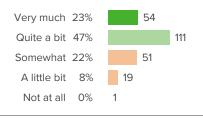
▲3 from last survey Favorable: 87%

Q.2: How strong is this school's sense of community?



▲ 0 from last survey Favorable: **70%**

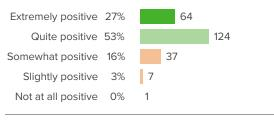
Q.3: To what extent is your child engaged in appropriately challenging levels of academics at this school?



▼4 from last survey

Favorable: 70%

Q.4: How positive is the culture of this school?

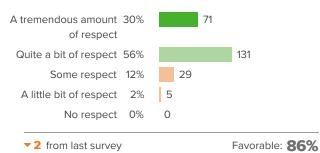


▲1 from last survey

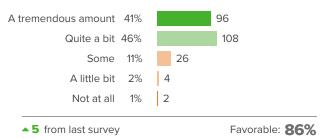
Favorable: 81%



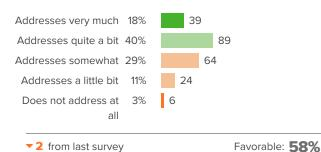
Q.5: How respectful are the relationships between staff and students at this school?



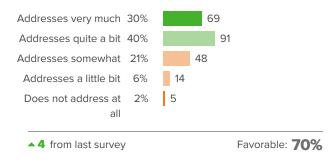
Q.6: How much does this school value the diversity of students' backgrounds?



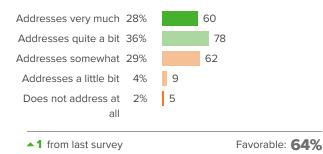
Q.7: To what extent does this school address matters related to students' socioeconomic status?



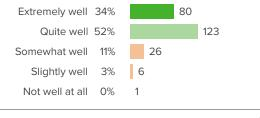
Q.8: To what extent does this school address matters related to students' race/ethnicity?



Q.9: To what extent does this school address matters related to students' disabilities?

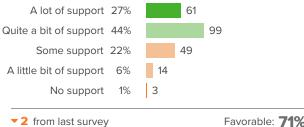


Q.10: How well do teachers and administrators at this school create a school environment that helps students learn?



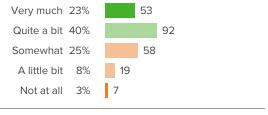


Q.11: When struggling with academics at school, to what extent does your child receive the support needed to be successful?



Favorable: 71%

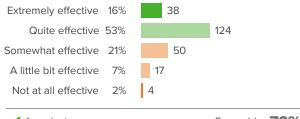
Q.12: How well does homework at this school support learning in the classroom?



▲ 0 from last survey

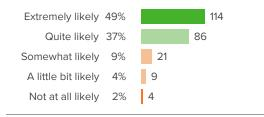
Favorable: 63%

Q.13: How effective is this school's leader in promoting the learning and growth of all students?



▲1 from last survey Favorable: 70%

Q.14: If a friend were looking for a school to send their children to, how likely would you be to recommend this school to them?



▲ 3 from last survey Favorable: 85%



School Fit

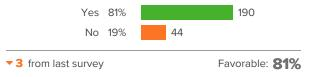
Change Your average since last survey 237 responses

K - 8 Grouping average: 66%

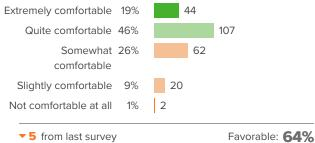
> District average: 66% Brookline Public Schools

How did people respond?

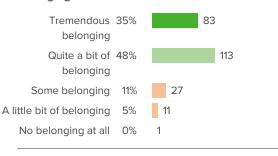
Q.1: Does your child have a close relationship with at least one adult at this school?



Q.2: How comfortable is your child in asking for help from adults at this school?

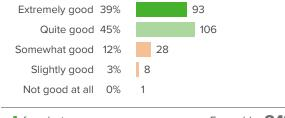


Q.3: To what extent does your child feel a sense of belonging at this school?



Favorable: 83% ▲1 from last survey

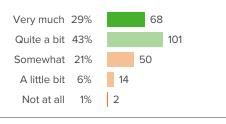
Q.4: Given your child's cultural background, how good a fit is this school?



▲ 4 from last survey Favorable: 84%



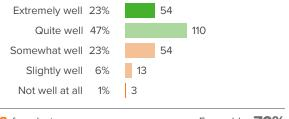
Q.5: To what extent have teachers at this school helped your child to develop effective work and study habits?



▲ 0 from last survey

Favorable: 72%

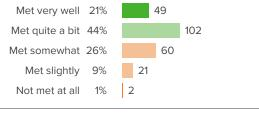
Q.6: How well do you feel this school is preparing your child for the next academic year?



▼8 from last survey

Favorable: 70%

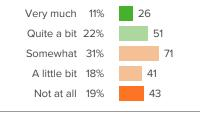
Q.7: To what extent are your child's individual learning needs met at this school?



▼ 6 from last survey

Favorable: 65%

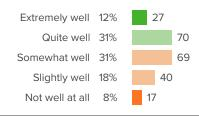
Q.8: To what extent does your child participate in extracurricular activities at this school?



▼ 7 from last survey

Favorable: 33%

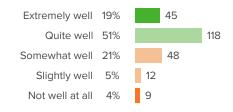
Q.9: How well do the extracurricular activities offered at this school match your child's interests?



▲ 2 from last survey

Favorable: 43%

Q.10: How well does the overall approach to discipline at this school work for your child?



▼ 5 from last survey

Favorable: 70%



School Safety

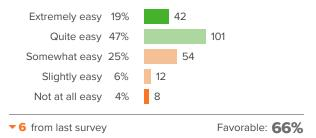
Your average	Change
61%	▼3
237 responses	since last survey

K - 8 Grouping average: **59%** K - 8

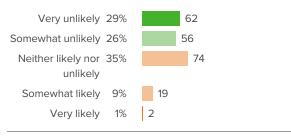
District average: **59%** Brookline Public Schools

How did people respond?

Q.1: If a student is bullied at this school, how easy is it for a child to get help from an adult?



Q.2: How likely is it that someone from this school will bully your child online?



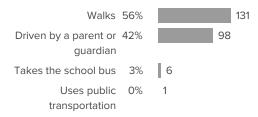
▲ **0** from last survey Favorable: **55%**



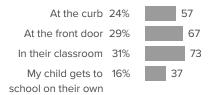
School arrival



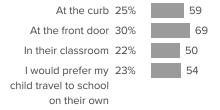
Q.1: How does your child typically get to school?



Q.2: When you/a guardian brings your child to school, where do you typically drop your child off?



Q.3: How would you prefer your child be dropped off at school?





Other questions

How did people respond?	

Q.1: Please select the grade level(s) that your child(ren) is/are in at this school this year.